AIM-CI2024 Webtool Training

Creating Sessions & Adding Session Organizers

Reviewing Draft Papers



Creating Sessions



Access The Tool Site.

As a Track Chair login to: https://aim.secure-platform.com

The American Society of Mechanical Engineers Location: Delta Marriott Orlando Celebration, Orlando, FL Conference: February 5 - 6, 2024 AIM-CI 2024 AUTHOR RESOURCES POLICIES MY ACCOUNT ORGANIZER RESOURCES Interested in submitting an Abstract to present at AIM-CI? Contact toolboxhelp@asme.org Welcome Mark Avila Important Updates - Home The conference is intended to cover the ASME core technical areas related to energy, manufacturing, and robotics and cross cutting technologies such as artificial intelligence, big Submission of Full-Length Paper for Review Change Program data, cybersecurity, materials, design, reliability, and sustainability. The conference will September 18, 2023 include topics such as emerging technologies for monitoring damage levels, analytical tools My Submissions Electronic Copyright Process Opens to quantify degradation rates with focus on probabilistic developments, case histories and September 18, 2023 definition of the way forward to develop recommended practices and standards. All (1) Paper Review Complete The conference is expected to address the integrity management system for the following Expired (1) My Profile Author Login Requirement Policy 1. Power generation (Nuclear, Fossil, Hydro, and Renewables) Paper Publication Requirements Admin Panel 2. Oil and Gas (Up, Mid and Downstream & LNG) Publication Schedule 3. Transportation (I) Log Out 4. Water Tracks: 1. Asset Management Systems 2. Safety systems 3. Cyber security 4. Emergency shutdown 5. Extreme and disruptive events 6. Risk Assessment & Resilience

Any issues logging in please email: toolboxhelp@asme.org

Access the Session Creation Page

- » Start building your sessions by clicking on the link:
- » https://aim.secure-platform.com:443/a/organizations/main/solicitations/205/sessions/create
- » This link is unique to the AIM-CI 2024 Conference.



Enter the session number and session title.

Create your first session.

Please use the correct session numbering format,

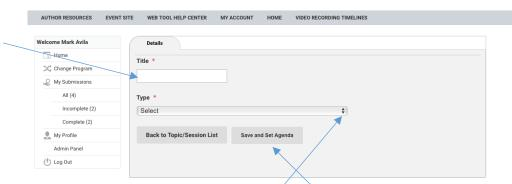
i.e. 01-01: Advanced Modelling for NDE

01 = Track Name

01-01 = Session Number

Remember, you need to add a session title after the number.

You may change the title but please keep the numbering format the same.



Select the session type: Technical Session

Click Save and Set Agenda



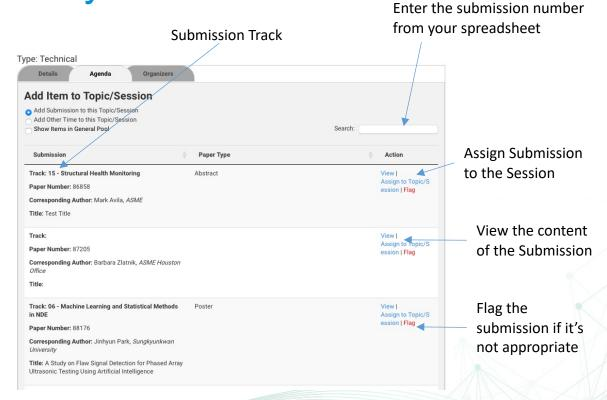
Assign submissions to your session

Select the paper from the list.

This list will display **ALL** submissions for the conference.

Please wait for list to load to see the track name.

You can also reference the attached spreadsheet for your paper numbers.



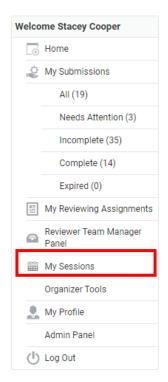


Adding Track Organizers

IF NEEDED



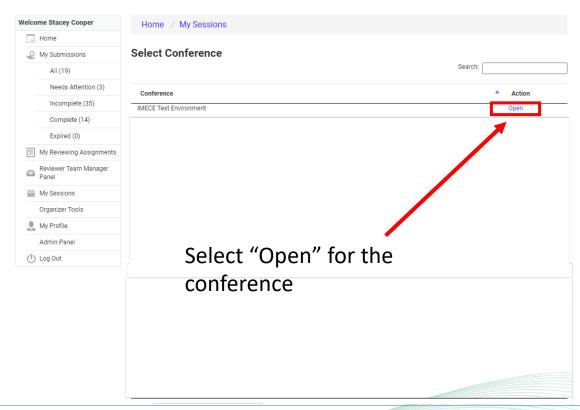
Navigate to My Sessions



- Login to your organizer account
- Select My Sessions or My
 Tracks/Sessions
 (Only Primary Track Organizer has access to do this)



Select the Conference





Select the Topic/Session

Name	Туре	Primary Contact	Email \$	# of Minutes	# of Items	Finalized ^{\$\rightarrow\$}	Action
01-01-01 Test Session	Technical Session	Cooper, Stacey	coopersl@asme.o rg	0 / 180	0	No	Edit Details
01-01-02	Technical Session	Cooper, Stacey	coopersl@asme.o rg	0 / 180	0	No	Edit Details
01-01-03	Technical Session	Cooper, Stacey	coopersi@asme.o rg	0 / 180	0	No	Edit Details
01-01-04 Public Session Test	Technical Session	Cooper, Stacey	coopersl@asme.o rg	15 / 180	1	No	Edit Details
01-02-05 My Test Session	Technical Session	Cooper, Stacey	coopersi@asme.o rg	0 / 180	0	No	Edit Details
01-02-06 My New Test Session	Technical Session	Cooper, Stacey	coopersl@asme.o rg	60 / 180	4	Yes	Edit Details
1-2 Aircraft	Technical Session	Cooper, Stacey	coopersi@asme.o rg	105 / 180	7	No	Edit Details
jack IE test	Topic	Cooper, Stacey	coopersi@asme.o rg	65 / 100	13	No	Edit Details
test	Technical Session	Cooper, Stacey	coopersi@asme.o rg	30 / 180	2	No	Edit Details
testing Session	Topic	Admin, System	noreply@secure- platform.com	90 / 90	6	Yes	View Details

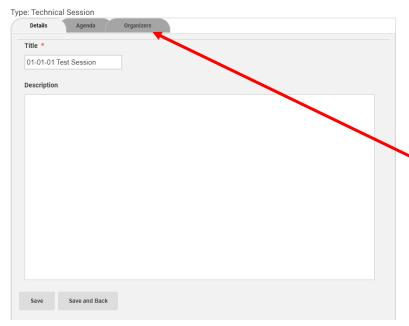
Select Edit Details

(Only the Primary Track Organizer will have this link!)



Select the Organizer Tab

01-01-01 Test Session



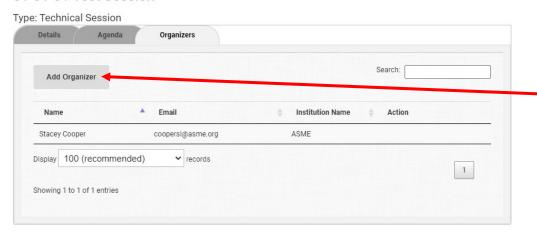
Select the Organizers tab

(Only the Primary Track Organizer will have this link!)



Adding Organizer

01-01-01 Test Session



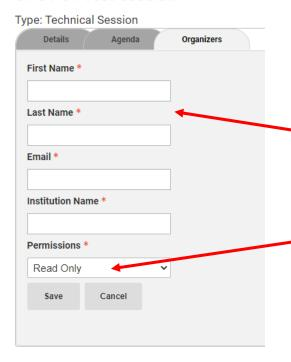
Click on the Add Organizer button

(Only the Primary Track Organizer will have this link!)



Complete Organizer Details

01-01-01 Test Session



Type in required fields.

(Make sure you have the email the co-organizers uses to login to ASME!)

Set the permissions to Collaborator

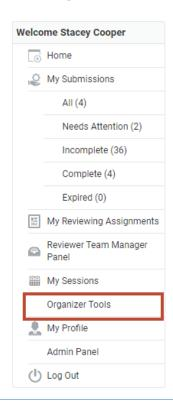
Co-Organizer will receive an email about the topic assignment.



Paper Review Process



Paper Review Process



- Login to your account
- Click on "Organizer Tools"



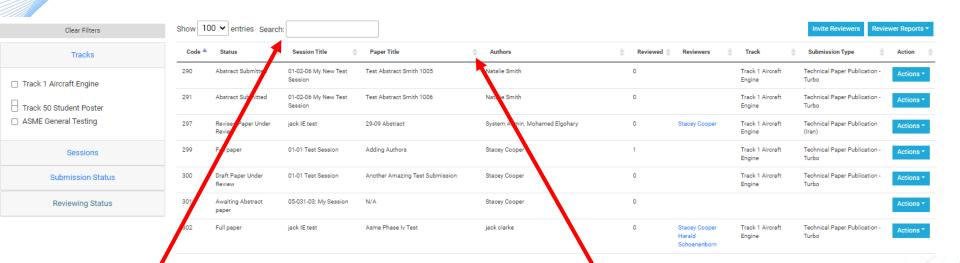
Paper Actions

Program Code	Program Name	Action	
GT2021	4-Round (ASME Testing Only - OW DO NOT USE)	Actions •	
3ROUND2020	3-Round (ASME Testing - OW DO NOT USE)	List Papers Program Statistics	
TESTMTG	Test Meeting - June 2020	Email Reminders	

- Click on "List Paper" to view the submissions.
 This will take you to the paper management screen.
- Ignore Program Statistics, this is not functional



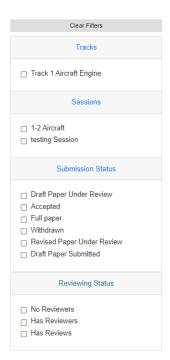
Paper List Screen



Search: Users can search by any text that may be displayed on the screen. Column sorting: Click on the arrows next to the column to sort in ascending or descending order.



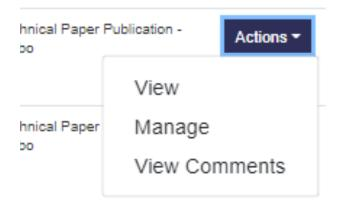
Filtering



- Filter by
 - Track
 - Topics/Session
 - Submission Status
 - Review Status
- Filtering will remain in place as you navigate through multiple pages.



Paper Actions



View

- Opens a new window to view submission details (abstract, authors, draft paper submission, revised draft paper submission).
- Click on the navigation links to view desired page.

Manage

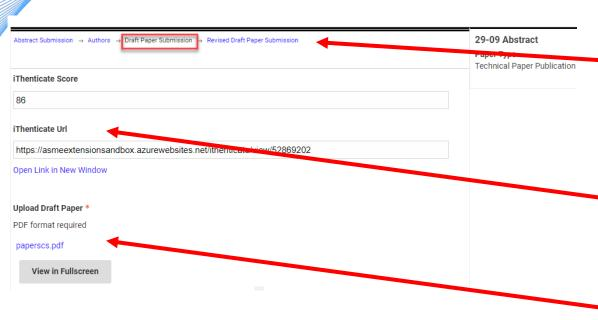
- Assign Reviewers
- Make Decision on Papers
- Click on Paper Title to view submission details.

View Comments

View Reviewer Inputs



Viewing the Submission

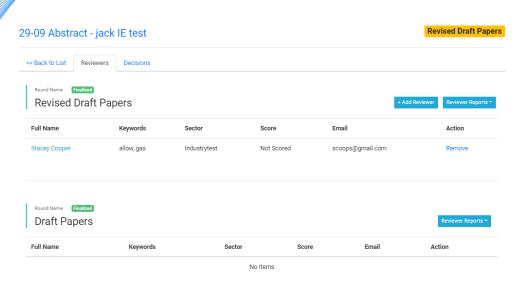


» View

- Follow the breadcrumb navigation at the top of the submission to view each round.
- View the <u>iThenticate</u> <u>score</u> and click on the link to view the report.
- View the draft paper.



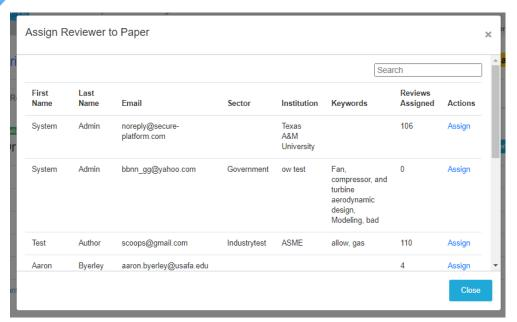
Paper Management Screen



- » Manage
- Defaults to Reviewer tab.
 - Add reviewers to the paper
 - Clicking on this button opens the reviewer database.
 - Download review reports
 - View reviewer status



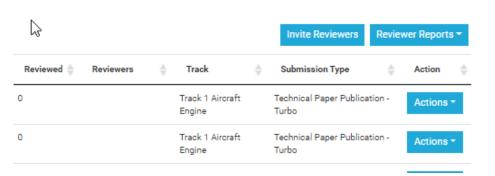
Adding a Reviewer to a Paper



- » Assigning Reviewers
- Search by
 - First or last name
 - Email address
 - Company
 - Keywords
- The number of papers assigned to the reviewer is displayed
- Click "assign" to add the reviewer to the paper.
 - Reviewers will receive an email notification for each assignment.



Can't Find Your Reviewer?



- Go back to the main paper list screen and click on the "Invite Reviewers" button.
- This will copy the URL below to your computer. Paste this into an email message to your new reviewer.
- https://aim.secureplatform.com:443/a/judgeSoli citationProfiles/create?solicita tionId=205



Reviewer Opt-In Guidance

- » Make sure your reviewer completes the opt-in process.
 - Some new users to ASME stop the process after creating their ASME account.
 - THEY HAVE NOT COMPLETED THE PROCESS!!
- » Reviewers will see the text below when they have successfully opted-in.

Thank you for signing up for the OMAE reviewer database.

The Review Process

The purpose of review is to determine whether a paper is acceptable for publication, needs revision, or should be rejected. Recommendations must be supported by specific and critical comments. Reviewing is a confidential process involving only the reviewer, program-making agency, and the editorial department. Papers recommended for publication should be of high quality and of current technical interest. If rejection is recommended, keep in mind that you should state reasons in a professionally appropriate manner.

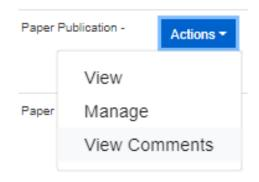
Please review the ethical obligations of reviewers before you begin reviewing papers.

» Reviewers will become available for assignment approximately 30 minutes after seeing the above text.

Reviewer Opt-in Step-by-Step Process: http://asmetraining.wpengine.com/reviewer-database-opt-in/



View Reviewer Comments



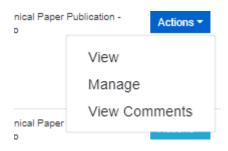
- Go to Actions > View Comments
- A new window will open displaying all reviewer inputs



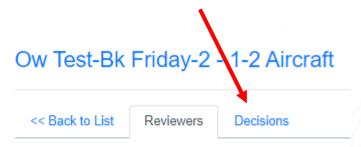
- Go to Reviewer Reports > Reviewer Comments
- This will download a comma separated file (csv) with all reviewer inputs that can be imported into Excel.



Make a Decision on the Paper

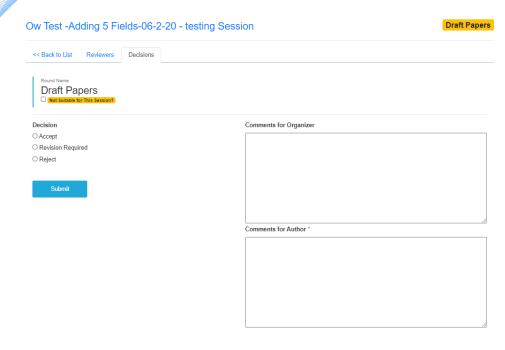


- Go to Actions > Manage
- This will take you to the <u>paper management</u> screen.
- Click on the "Decision" tab.





Submitting Your Decision



- Make your decision selection
 - Selecting "accept" will display the honors and journal recommendation options.
- Organizers can enter optional comments fellow Organizers.
- Fill in the required comments for the authors.



Email Reminders

Program Code	Program Name	Action	
GT2021	4-Round (ASME Testing Only - OW DO NOT USE)	Actions *	
3ROUND2020	3-Round (ASME Testing - OW DO NOT USE)	List Papers —Program Statistics	
TESTMTG	Test Meeting - June 2020	Email Reminders	

 Click on "Email Reminder" to view a list of emails that you can send out to your organizers and reviewers.

Please ignore the Program Statistics selection.



Email Reminder List

Name	Description	Last sent	Action
Incomplete Reviews	Manually sent to all Reviewers with list of incomplete reviews in Draft Papers	2/18/2021 11:22:45 AM	Send Reminder
Draft Papers Awaiting Review	Manually sent with list of incomplete reviews assigned to their session/track	3/1/2021 9:51:51 AM	Send Reminder
Draft Papers Awaiting Decision	Manually sent with list of Papers that have been reviewed 4 times, yet missing Decision assigned to their session/track	10/13/2021 6:53:56 AM	Send Reminder
Revised Draft Papers Awaiting Review	Manually sent with list of incomplete reviews assigned to their session/track		Send Reminder
Revised Draft Papers Awaiting Decision	Manually sent with list of Papers that have been reviewed 4 times, yet missing Decisions assigned to their session/track	10/13/2021 6:53:52 AM	Send Reminder
Abstracts Awaiting Review	Manually sent to all Reviewers with list of incomplete in Chort Abstracts		Send Reminder

These are templated emails that cannot be customized. All have the deadlines posted in the Publication Schedule.

Clicking on Send Reminder will send out the email to the group of reviewers/organizers with incomplete actions and include a report for the user to download.



Resource Materials



iThenticate Guidelines

- » Prior to assigning reviewers, organizers will need to analyze any matching results over 15%
- » Two areas of concern: plagiarism (copying someone else's work), and lack of originality (copying your own previous published work)
- » When assessing a paper, consider:
 - Is there any source with high degrees of match (>15%), or are there just lots of <1% matches of phrases?
 - 50x < 1% = no problem
 - 1x 50% = problem
 - If there is a source with a high match, has that source been properly referenced in the paper?
 - Are the matches limited to the introduction, description of the analysis, experimental setup, etc., or are there high matches in the results and conclusions portions of the paper?



iThenticate Guidelines

If you have concerns, discuss it with TPC. For feedback from ASME, email toolboxhelp@asme.org

Outcomes can be:

- » Reject the paper outright.
- » Caution the author about the concerns and request changes. These changes can include properly referencing papers with matches, and/or to reword sections to reduce the degree of outright copying. Organizer should check the final paper to make sure these directions have been followed. Proceed with reviews; reviewers should also comment on matches.
- » Let the paper go through with reviews with no special action.



Questions/Help

For any problems, email toolboxhelp@asme.org or join our twice-weekly (30-minutes) help center calls.

Tuesdays @ 10:00 am – 10:30 am New York Time	Thursdays @ 2:00 pm – 2:30 pm New York Time
Join online	Join online
Meeting ID: 812 794 064	Meeting ID: 277 957 717
Password: 708266	Password: 625347
One Tap Mobile:	One Tap Mobile
+19292056099,,812794064# US (New York)	+19292056099,,277957717# US (New York)
+16699006833,,812794064# US (San Jose)	+16699006833,,277957717# US (San Jose)
Dial by Your Location	Dial by your Location
+1 929 205 6099 US (New York)	+1 929 205 6099 US (New York)
+1 669 900 6833 US (San Jose)	+1 669 900 6833 US (San Jose)
877 853 5247 US Toll-free	888 788 0099 US Toll-free
888 788 0099 US Toll-free	877 853 5247 US Toll-free
Meeting ID: 812 794 064	Meeting ID: 277 957 717
Find your local number here.	Find your local number here.
·	

